

COMPARING SIMULATED EUV EMISSION WITH STEREO EUVI AND SOHO EIT OBSERVATIONS

ZORAN MIKIĆ JON A. LINKER ROBERTO LIONELLO PETE RILEY VIACHESLAV TITOV

PREDICTIVE SCIENCE, INC., SAN DIEGO

SUPPORTED BY NASA'S STEREO (SECCHI & IMPACT) MISSION, NASA'S LWS & HT PROGRAMS, AND NSF/CISM


> Presented at the STEREO SWG Meeting, Pasadena, CA February 3–5, 2009

AUGUST 1, 2008 ECLIPSE CORONA PREDICTION

- We predicted what the corona would look like during the eclipse
- The MHD calculation was started on July 23 and posted on our web site on July 27, 2008
- This is our highest resolution calculation ever
- $201 \times 191 \times 432$ mesh points (16.5 million cells) in spherical coordinates (r, θ, ϕ)
- It ran for 3.6 days on 4368 processors of Ranger at the Texas Advanced Computing Center (the fourth fastest supercomputer in the world in June 2008)
- We used SOHO MDI data to specify the magnetic field
- We used our improved energy transport model

August 1, 2008 Total Solar Eclipse

Predicted Magnetic Field Lines



Predicted Polarization Brightness




Image from Mongolia (Druckmüller, Aniol, & Rušin)



Comparison between the predicted eclipse corona from the MHD model and an image taken in Bor Udzuur, Mongolia (© Miloslav Druckmüller, Peter Aniol, and Vojtech Rušin). The eclipse image is a composite of many photographs with different exposures, with considerable sharpening applied to emphasize filamentary structures. The image is oriented so that solar north is 12.1° counterclockwise from the vertical direction. It is evident that the bright features correspond to regions with closed magnetic field lines. Although the model does not reproduce the high-resolution features of the corona, the locations of the major streamers are predicted reasonably well.


August 1, 2008 Total Solar Eclipse Image from Mongolia (Druckmüller, Aniol, & Rušin)



August 1, 2008 Total Solar Eclipse Predicted Polarization Brightness

August 1, 2008 Total Solar Eclipse

Predicted Magnetic Field Lines





CONSTRAINING CORONAL HEATING MODELS WITH EUV AND X-RAY EMISSION OBSERVATIONS

- The Sun was very quiet during June 25 July 22, 2008 (CR 2071 and 2072)
- This time period corresponds to the MDI magnetic field data we used for our calculation
- This is a good time to assess how well we are heating the corona
- From our MHD calculation we can simulate the UV and X-ray emission
- Comparing this simulated emission with observations (e.g., STEREO EUVI and SOHO EIT) is an excellent way to constrain coronal heating models

CALIBRATING EUVI AND EIT EMISSION

- Getting quantitative emission (calibrated) is essential for this task
- I am a novice user of STEREO data
- I used secchi_prep to calibrate the EUVI emission and eit_prep to calibrate EIT emission
- Command:

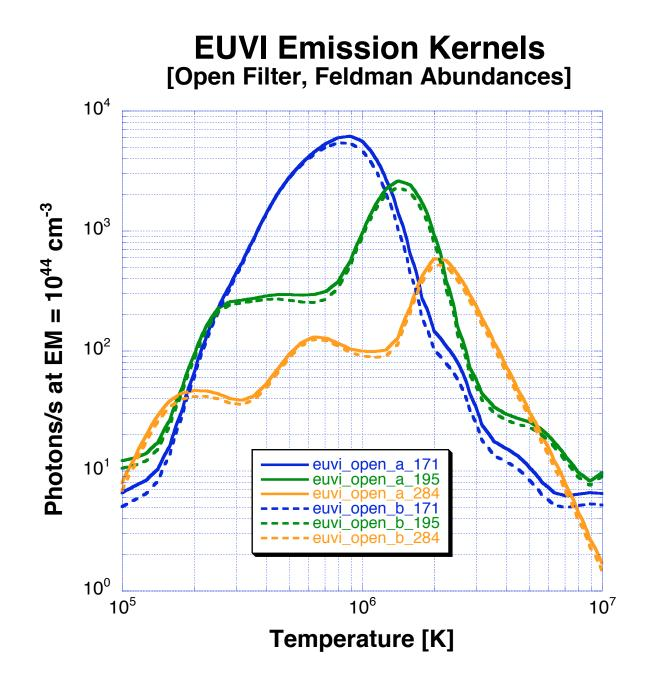
secchi_prep,infile,header,image,/rotate_on,/rotcubic_on

```
rsun=header.rsun
dx=header.cdelt1
dy=header.cdelt2
xc=header.crpix1
yc=header.crpix2
for i=0,nx-1 do x[i]=(i+1-xc)*dx/rsun
for i=0,ny-1 do y[i]=(i+1-yc)*dy/rsun
```

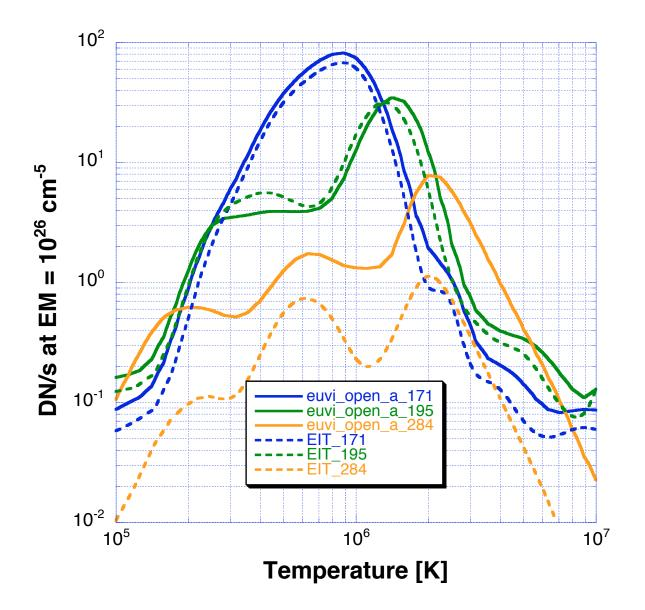
• This seems to give stable magnitudes of emission and looks reasonable

- We correct for the B_0 angle, the CMD longitude, the size of the Sun, and we use absolute emission scales
- To compute synthetic emission from the MHD simulation I constructed emission kernels using euvi_flux:

f=euvi_flux(temp,171,/ahead,/Feldman,/photon,filter='open')



EUVI vs EIT Emission Kernels




ODDITIES WITH STEREO DATA


- I am a novice user of STEREO data
- During June 25 July 22, 2008 I came across 5 periods with bad pointing out of 864 selected images
- Bad frames near these times and dates:

20080630_114630_n4euB_284.jpg 20080630_154630_n4euA_284.jpg 20080630_155530_n4euA_195.jpg 20080707_155830_n4euA_171.jpg 20080707_155830_n4euB_171.jpg

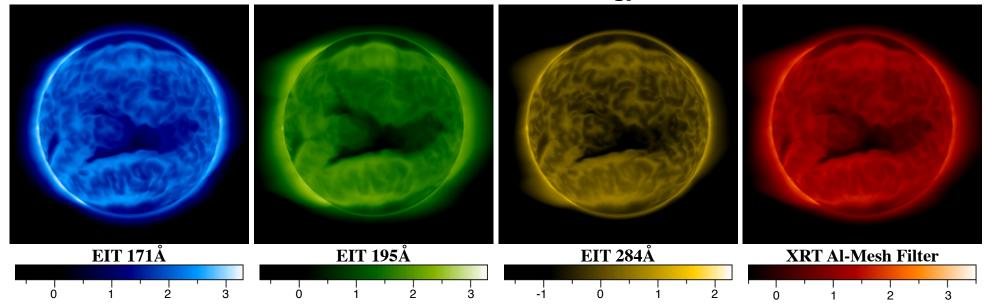
• I also noticed a slight abrupt clockwise rotation (a few degrees) in STEREO B (between 2008/06/27 20:15 and 2008/06/28 00:45) that seemed to persist. This did not seem to happen to STEREO A.




Observed EIT Emission on July 11, 2008 near 19:06UT [Log₁₀DN/s]



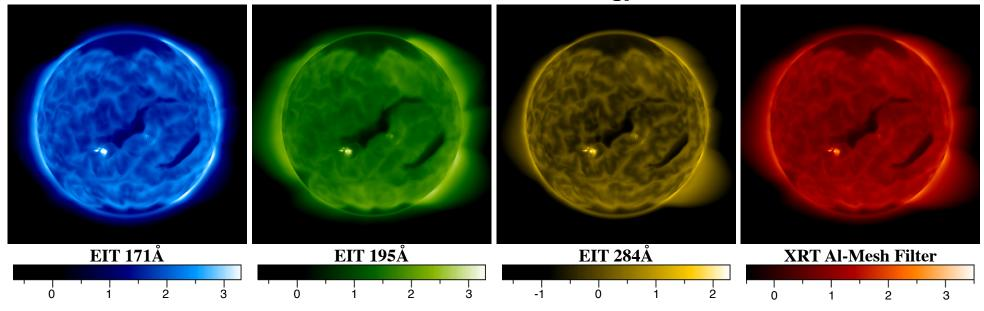
Simulated EIT Emission [Log₁₀DN/s]



Observed EIT Emission on July 19, 2008 near 13:06UT [Log₁₀DN/s]



Simulated EIT Emission [Log₁₀DN/s]




Observed 195Å Emission on July 19, 2008 near 13:06UT


EUVI STEREO B




EUVI STEREO A

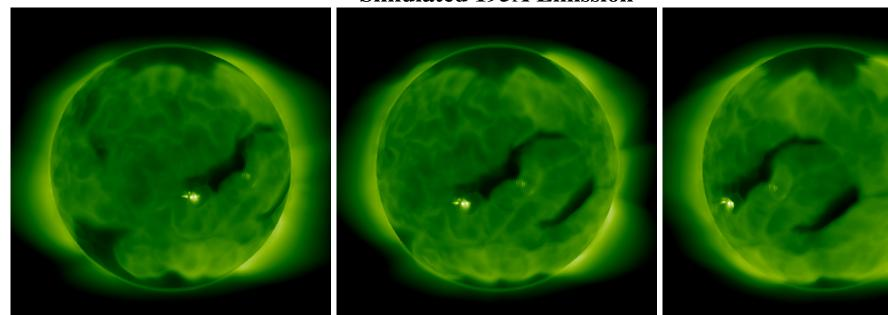


UVI STEREO B 2008/07/19 10



Simulated 195Å Emission

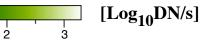





ò


1


EUVI & EIT 195Å



Comparing EIT Emission with Simulated Emission on July 11, 2008 near 19:06UT (Equatorial Cut)



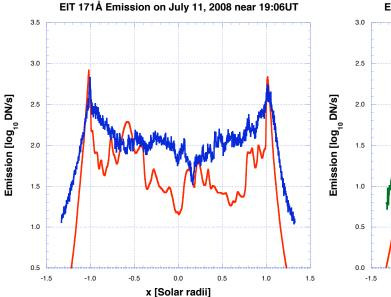




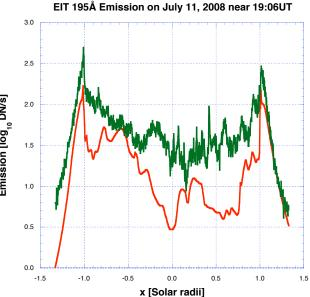
Model_eit284

Obs_eit284

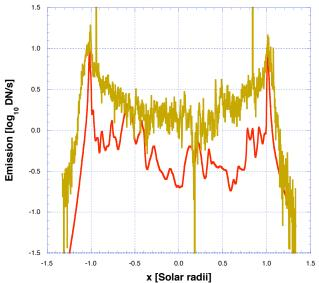





Model_eit195 Obs_eit195





EIT 284Å Emission on July 11, 2008 near 19:06UT



Comparing EUVI A Emission with Simulated Emission on July 11, 2008 near 20:35UT (Equatorial Cut)







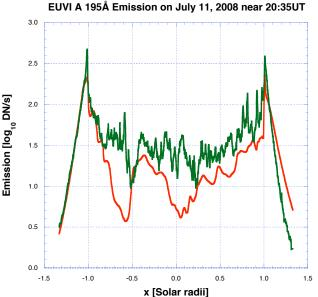
Model_euvi284

Obs_euvi284

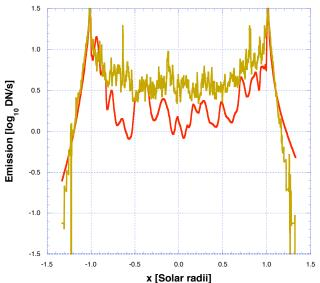


EUVI A 171Å Emission on July 11, 2008 near 20:35UT 3.5 3.0 Emission [log₁₀ DN/s] Emission [log₁₀ DN/s] 2.5 2.0 1.5 1.0 0.5 -1.5 -1.0 -0.5 0.0 0.5 1.0 1.5 x [Solar radii]


Model_euvi195



EUVI A 284Å Emission on July 11, 2008 near 20:35UT




MHD Model Coronal Holes



Source-Surface Model Coronal Holes ($R_{ss} = 2.0R_s$)



MHD Model Coronal Holes



Source-Surface Model Coronal Holes ($R_{ss} = 2.5R_s$)



PRELIMINARY IMPRESSIONS

- Our coronal heating model needs improvement!
- On the other hand, the model is beginning to look real!
- The calibrated EUVI and EIT data seem to be roughly consistent, though there are differences that need to be understood
- Generally we seem to be heating too little
- On the other hand, we seem to open up too many coronal holes
- Our coronal holes are too dark
- Our neural lines show up too dark
- Caveats: is the calibration of the observations correct?

FUTURE WORK

- The present model can be tweaked a bit to improve it
- In the future we will be taking a more fundamental approach toward a more self-consistent coronal heating and solar wind acceleration specification based on an input of waves and their subsequent dissipation (a la Velli *et al.*, Cranmer & van Ballegooijen)